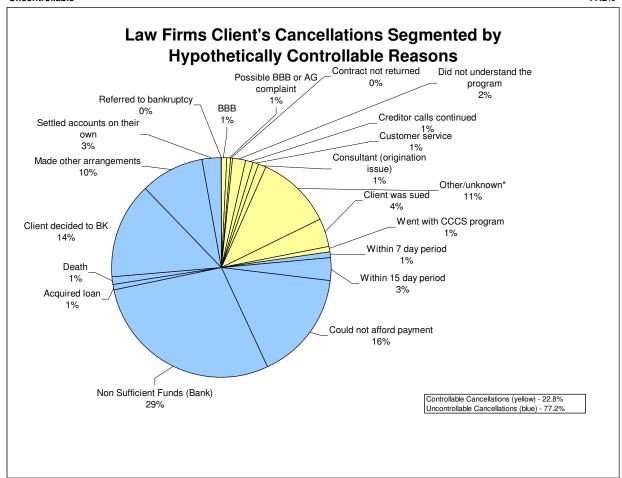
Law Firm Client's Cancellations Segmented by Hypothetically Controllable Reasons

Percentage of

	Percentage of
Reason for Cancellation	Total
BBB	1.2%
Possible BBB or AG complaint	0.8%
Contract not returned	0.5%
Did not understand the program	2.7%
Creditor calls continued	1.7%
Customer service	1.0%
Consultant (origination issue)	1.5%
Other/unknown*	15.9%
Client was sued	5.9%
Went with CCCS program	1.3%
Within 7 day period	1.1%
Within 15 day period	4.9%
Could not afford payment	22.6%
Non Sufficient Funds (Bank)	40.7%
Acquired loan	1.5%
Death	1.6%
Client decided to BK	19.9%
Made other arrangements	13.5%
Settled accounts on their own	3.9%
Referred to bankruptcy	0.1%
Controllable	22.8%
Uncontrollable	77.2%

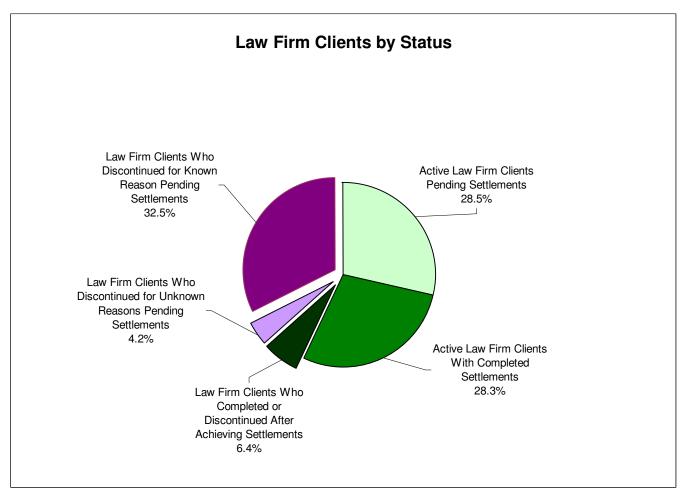


The reasons given for discontinuing debt settlement services can be categorized as either controllable (i.e. possibly improving the type or nature of debt settlement services may decrease the number of cancellations) or uncontrollable (reasons for which presumably no changes would have eliminated the cancellation). The much smaller yellow portion in the above chart indicates controllable cancellations.

^{*} Because law firm clients may choose not to disclose the reason for discontinuing with debt settlment services the lack of any indication is referenced as "Other/unknown".

Status of Law Firm Clients Whose Counsel Utilized Morgan Drexen, Inc. for Debt Settlement Services Under the Attorney's Responsibility

Consumer Category	Percentage of Total
Active Law Firm Clients Pending Settlements	28.5%
Active Law Firm Clients With Completed Settlements	28.3%
Law Firm Clients Who Completed or Discontinued After Achieving Settlements	6.4%
Law Firm Clients Who Discontinued for <i>Unknown</i> Reasons <i>Pending</i> Settlements	4.2%
Law Firm Clients Who Discontinued for Known Reason Pending Settlements	32.5%



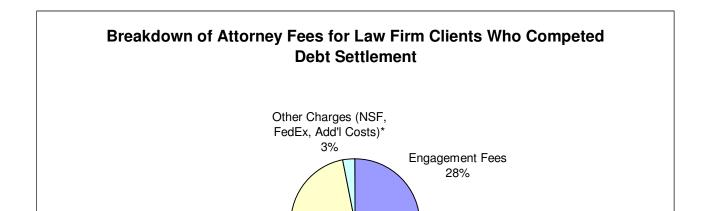
^{*} Of those law firm clients who discontinued for known reason pending a settlement 1,558 (10.5%) either cancelled within 15 days of their start date and/or received a full refund of all fees.

Breakdown of Attorney Fees Paid by Law Firm Clients Who Completed Debt Settlement

Settlement Fees

Monthly Service Fees 18%

Other Charges (NSF, FedEx, Add'l Costs)*



Monthly Service Fees

Settlement Fees 51%

Engagement Fees

28%

This chart demonstrates the allocation of law firm client fees by type of charge. Fees charged for settlements represented more than 50% of all fees collected. Data is as of January 31, 2010.

^{*} Law firm clients may pay fees for other legal services performed by their attorneys, such as advocacy services in collection litigation. This chart includes these other fees.